Plastic Waste Pipe and Fittings Chrome Plated Brass Waste Pipe and Fittings Drain Connectors Mechanical Soil Pipe Boss Connectors Aluminium Roof Flashing (MacFlash)

#### **M**ALPINE Plumbing Products

# SECTION 3

# **Multifit Waste Fittings**

	11/4"	1½"	2"		11/4"	11/2"	
	Code	Code	Code		Code	Code	
200	90° Bend				Straight Co		uŀ
					European p	-	
	MS4	MT4	MZ4		<b>S28L-ISO</b>	x 40mm T28L-ISO	2
-	90° Bend N	\ultifit x Eເ	uropean			1201-130	
	pipe size				x 40mm <b>ST28L-ISO</b>	-	
	x 32mm	x 40mm	x 50mm		51281-150	-	
	MS4-ISO	MT4-ISO	MZ4-ISO		Adjustable	Straight Co	וכ
	90° Bend N	\ultifit x 32	2mm		1		
	European p	ipe size rir	ng seal		MS18E	MT18E	
	pushfit					MILOL	_
	MS4-32MN	۰ -	-				
	00° Dond A		woldy		Straight Co	nnector M	u
	90° Bend A 32mm Euro				plain end*		
	seal pushfi		5120 1115	*		MT18L	
	MS4-32SOL		-			INILTOL	
	90° Bend N	ultifit x pla	ain end*		Swept Tee		
	MS4L	MT4L	MZ4L		V8M	V1M	
	135° Bend				<b>1<sup>1</sup>/2" Equal</b>		
	M520	MT20	MZ20	A -	universal c	onnections	5
/						V1MX	
	-		<b></b>				
	135° Bend	Multifit x p	lain end*		Reducer for	r Fittings*	
	MS20L	MT20L	MZ20L		1½" x 1¼"	T12M	
/					$\frac{1}{2'' \times 1^{1/4}}$	-	
	Straight Co	nnector			$\frac{2^{2} \times 1^{7}}{2^{2} \times 1^{7}}$	-	
)	Ŭ						
	S28M	T28M	Z28M				
	Straight Co	nnector 1 <sup>1</sup> /	′4" x 1½"		2" x 19/23r	nm -	
1	Ŭ		·		I		
		ST28M					

Multifit Waste Fittings

Fittings marked\* have plain ends which are designed to fit into other fittings or traps with Multifit or universal connection

# **SECTION 3**

	-	1½" Code	2" Code		1¼" Code	1½" Code	2" Code
	Reducer in ABS* 1 <sup>1</sup> / <sub>4</sub> " plain tail to BS EN 1329-1:2000 x 19/23mm universal connection		Straight Connector BSP male thread x universal connection				
					\$31M	T31M	-
	R16	- * 11/ "	-	Man	Multifit Ta	nk Connect	or
	Reducer in ABS to BS EN 1329- 19/23mm univ	-1:2000	х		\$11M	T11M	Z11M
					Multifit Be	ent Tank Co	nnector
	-	R17	-		MS4-TANK	MT4-TANK	MZ4-TANK
	Rubber Reduce				Blanking C	ap for Mult	ifit fittings
	1 <sup>1</sup> / <sub>4</sub> " x 1"/28m <b>T12R</b>	-					
					S23M	T23M	Z23M
	Straight Connector Multifit x BSP female thread			Blanking C universal c	<mark>ap</mark> for wast onnection	e pipe with	
	S29	T29	Z29		\$23U	T23U	Z23U
	Straight Conne BSP coupling n		ultifit x		2" Caulking	g Ferrule	
	S29-LN T2	29-LN	-		S21A	T21A	Z21A
P	90° Bend Multi nut	ifit x BSI	P coupling	2	Top Access	n x ABS plai	
	S5M	T5M	Z5M		-	T28M-FIL	-
	95° Bend Multi	ifit x BSI	P coupling		Loose Nut		
60	nut				S8M	T8M	Z8M
	<b>S5M-A</b> T	5M-A	-		Straight Co	onnector pu	shfit to
	<b>135° Bend</b> Mul coupling nut	tifit x B	SP		solvent we		
					S18-ABS	T18-ABS	
	- ST9	0-OUT	-				

# **Flexible Waste Fittings and Non-Return Valves**

Flexible Connector offers maximum flexibility when conventional fittings cannot be used


- Maximum effective length 18"
- PVC Plain spigot to suit Multifit and universal outlet traps or waste fittings. Also suitable for solvent welding to pipe BS EN 1329-1:2000
- Universal outlet connection



FLEXCON1	FLEXCON2	-
Code	Code	Code


Flexible Connector offers maximum flexibility when conventional fittings cannot be used

- Maximum effective length 18"
- Universal connection x 1<sup>1</sup>/<sub>2</sub>" BSP coupling nut



## **Flexible Fittings**

 These fittings offer complete flexibility for any required angle or offset



#### Universal Connection x Universal Connection FLEXCON3 FLEXCON4 FLEXCON7

#### **Universal Connection x PVC Plain Spigot**


suitable for solvent welding to pipe BS EN 1329-1:2000 FLEXCON5 FLEXCON6 FLEXCON8

Flexible Waste Fittings and Non-Return Valves

56

FLEXCON2-LN

# **SECTION 3**



 $1\frac{1}{4}$ " BSP coupling nut x  $1\frac{1}{4}$ " BSP male thread

# **Non-Return Valves**



 1¼"
 1½"
 2"


 Code
 Code
 Code

In-Line Non-Return Valve with  $1\frac{1}{2}$ " universal connections and top access for cleaning

T28M-NRV

In-Line Non-Return Valve with 2" universal connections and top access for cleaning

Z28M-NRV



 $1\frac{1}{2}$ " BSP coupling nut x  $1\frac{1}{2}$ " BSP male thread



In 2" We ac

In-Line Non-Return Valve with 2" BS EN 1329-1:2000 solvent weld connections and top access for cleaning

-

#### Z28M-NRVS

The above Non-Return Valves are designed to prevent a back flow of water and must be installed in a horizontal position. They must only be used when there is no alternative and on the basis that they are cleaned regularly

-

# Sundry Fittings

# Sundry Fittings

	<b>1</b> ¼"	1½"	2"
	Code	Code	Code
R	90° Bend w x BSP coup		ale thread
	<u>51</u>	T1	Z1
	BSP Nut or		
	S8A	T8A	Z8A
	BSP Nut co	mpression	
	S8B	T8B	Z8B
$\bigcirc$	Compressic Copper S13-ISON		Imperial
			11220
	BSP Coupli 1:2000 ABS	-	
	solvent wel		, maje be
	S25	T25	-
	Trap Inlet R	educer	
	1¼" x 1"		
	<b>S16</b>	-	-
	1½" x 1¼"	T16	-
	Blank Cap	with nut fo	r BSP
	threads		
-	S23	T23	Z23
	7" Extensio	n Piece eff	ective
	length 5". A		•
	shorter on	applicatior	1
		T22L	
	J22L	1 4 4 L	-
BSP Femal	le x BSP M	ale Coup	olings
		<b>1</b> ¼"	11/2"
		Code	Code
	BSP Coupli	ng	
	1" length	S12A-1	T12A-1
	2" length	S12A-2	T12A-2
	3" length	S12A-3	T12A-3
		ng fluch co	igot
	BSP Coupli European t	-	•
	Europeant		

S12A-F T12A-F

# BSP Female x BSP Male Couplings

P Femal	e x BSP Ma	le Coup	olings
		<b>1</b> ¼"	1½"
		Code	Code
	BSP Coupling		
	1¼" x 1"	S12C	-
	1" x ³/4"	\$12D	-
	BSP Coupling	<mark>s</mark> waste c	outlet
	reducer		
	1½" x 1¼"	-	T12
	BSP Coupling	5	
	1 <sup>3</sup> /4" x 1 <sup>1</sup> /2"	-	T12B
	2" x 1½"	-	T12C
	2" x 1¼"	-	T12D
	1½" x 1"	-	T12H
	BSP Coupling	5	
-	1½" x 2"	-	T12E
	1½" x 1¾"	-	T12F
	<sup>3</sup> / <sub>4</sub> " Female B blanking off with <sup>3</sup> / <sub>4</sub> " male	applianc e thread	e valves
	Code	NUT-W	MVALVE
	<b>1" Female Bl</b> a and fittings v		
	Code	NUT-BI	ANK-WH
	1 <sup>1</sup> / <sub>2</sub> " Pipe Cli discharge pip		
	Code	T30-	CLAMP
	Stackable Grause with T30 for a fall of va	-CLAMP	allowing
	Code	T30-	SPACER



# Surefit Waste System

# **SECTION 3**

	11/4"	11/2"	2"			11/2	" 1 <sup>1</sup> /
	Code	Code	Code			Coc	
l.	HDPE Whit	<mark>e Pipe</mark> 3m	lengths	30	Swept Tee		
	HD1-3M	HD2-3M	HD3-3M			V8	L V1
	Pipe Clip				Swept Tee		
U	\$30	T30	Z30		1½" x 1½"	' x 1¼" -	V2
	90° Bend				Swept Tee pushfit bra	Surefit x 19 anch	mm
	S4L	T4L	Z4L		1 <sup>1</sup> / <sub>2</sub> " x 1 <sup>1</sup> / <sub>2</sub> "	x <sup>3</sup> /4" -	V2
					1¼" x 1¼"	x 3/4" V24	۰L
	Straight Co					BSP nut x B or discharge	
	S18L	T18L	Z18L	Asp.	domestic a	appliance	
	<mark>Straight Co</mark> Surefit	onnector M	ultifit x		1 <sup>1</sup> / <sub>2</sub> " x 1 <sup>1</sup> / <sub>2</sub> " 1 <sup>1</sup> / <sub>4</sub> " x 1 <sup>1</sup> / <sub>4</sub> "		V3 IL -
	528L	T28L	Z28L		Tee Piece E	BSP nut x BS	P thread
	Reducer 1 <sup>1</sup> /	6" to 1¼"		Ge/		e for discha ic appliance	-
					1½" x 1½"	x <sup>3</sup> /4"	V3
	-	T12L	-		11⁄4"	11/2"	2"
	Blank Cap	without nu	t		Code	Code	Code
0		T23L	Z23L			onnector to 1451-1:20	
					S18M	T18M	Z18M
()		Reducer for Fittings			Wall Flang	e for HDPE	oipe
	2"-1¼"	11/2"-11/4"	2"-1½"			T17	_
	\$26L	T125	T26L				

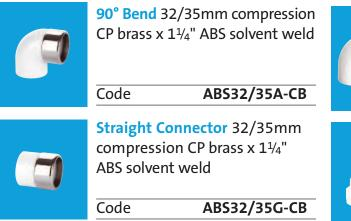
\*BS 5254 size - if connecting to boss size BS 5255 add 5255 to code e.g. S18M 5255

Surefit waste fittings only suitable for M<sup>C</sup>Alpine HDPE waste pipe

# **Chrome Plated Brass Waste Pipe and Fittings**

	European pipe size	1¼" UK pipe size	1 <sup>1</sup> / <sub>2</sub> " UK pipe size
	1m length of CP Brass F	Pipe	
	PIPE32-1000-CB	PIPE35-1000-CB	PIPE42-1000-CB
7 6	CP Pipe Clip		
	S32-CP	S35-CP	Т42-СР
L.	90° Compression Bend		
	32A-CB	35A-CB	42A-CB
Ŧ	135° Compression Bend	1	
	-	35B-CB	42B-CB
	Compression Tee		
	-	-	42E-CB
0	Blanking Cap for above	fitting	
	-	-	40K-CB
	Compression Straight C	onnector	
	32G-CB	35G-CB	42G-CB
6	Wall Flange		
	WALLFLANGE-CP32	WALLFLANGE-CP35	WALLFLANGE-CP42
	Synthetic Rubber Seal R	Reducers for above fittings	
		R/SEAL-35X32	R/SEAL-42X32 R/SEAL-42X35
	ABS Solvent Weld Adapt plastic solvent weld was	tor to convert above fittings te pipe	s to BS EN 1329-1:2000

# **SECTION 3**



ABS32/35G-CB can be used in conjunction with WALLFLANGE-CP42. As illustrated below





**Elongated 90° Bend** 32/35mm compression CP brass x 1<sup>1</sup>/<sub>4</sub>" ABS solvent weld

ABS32/35A-CB-L



**90° Bend** 32mm European pipe size ring seal pushfit x 1¼" Multifit

Code

Code

MS4-32MM



**90° Bend** 32mm European pipe size ring seal pushfit x 1¼" ABS solvent weld

Code

MS4-32SOLVENT

- For Multifit fittings suitable for use with 35mm and 42mm external diameter pipe see pages 54 and 55
- For Chrome Plated Traps see pages 7 and 22

# **Drain Connectors and Blanking Off Caps**

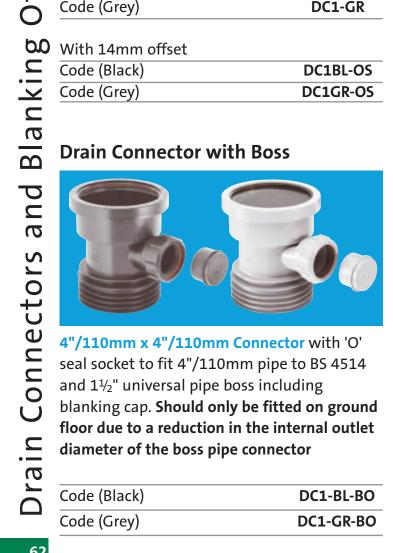
- Manufactured in polypropylene
- Finned seal spigot for internal connection to cast iron, plastic or clay 4"/110mm pipe
- Ideal for low level connections
- Reducers allow for connection to BS EN 1451-1:2000 and BS EN 1329-1:2000 pipe



4"/110mm x 4"/110mm Connector with 'O' seal socket to fit 4"/110mm pipe to BS 4514 Code (Black) DC1-BL Code (Grey) DC1-GR

Code (Black)	DC1BL-OS
Code (Grey)	DC1GR-OS

# **Drain Connector with Boss**



4"/110mm x 4"/110mm Connector with 'O' seal socket to fit 4"/110mm pipe to BS 4514 and  $1\frac{1}{2}$ " universal pipe boss including blanking cap. Should only be fitted on ground floor due to a reduction in the internal outlet diameter of the boss pipe connector

Code (Black)	DC1-BL-BO
Code (Grey)	DC1-GR-BO

## Drain Connector 90° Bend



90° Bend 4"/110mm x 4"/110mm with 'O' seal socket to fit 4"/110mm pipe to BS 4514

Code (Black)	DC90-BL
Code (Grey)	DC90-GR



4"/110mm Reducer				
Connector with sealing				
ring to fit to plastic waste				
pipe				
Cada				

	Code
1¼" and 1½"	DC2-BL
2"	DC3-BL



#### 4"/110mm Reducer **Connector** with offset sealing ring to fit to plastic waste pipe $1\frac{1}{4}$ " and $1\frac{1}{2}$ " DC2BL-OS DC3BL-OS

4"/110mm Blanking Cap suitable for sealing cast iron, plastic or clay 4"/110mm pipe

Code

DC4-BL

# **Temporary Blanking Off Caps**

	<b>Synthetic Rubber Cap</b> for sealing 110mm pipe			
	Code		CAP100	
0	1¼" Code Synthetic R pipe	1½" Code Rubber Cap	2" Code for waste	
	S23MR	T23MR	Z23MR	

# **Mechanical Soil Pipe Boss Connectors**

- Suitable for waste water and condensate discharge
- Simple dry fixing mechanical connection

# Mechanical Soil Pipe Boss Connectors to suit 57mm hole saw size



- Universal connection for pushfit or solvent weld waste pipe
- All boss connectors supplied with fixing tool

#### Two-Piece Cast Iron Soil Pipe Boss Connector to suit 22mm drill size for CONDENSATE DISCHARGE ONLY



4"/100mm x 1¼" pipe Code **BOSS110CAST-BL** 4"/100mm x 1½" pipe Code **BOSS110TCAST-BL** 

**SECTION 3** 

 3½"/90mm x 1¼" pipe

 Code
 BOSS90CAST-BL

 3½"/90mm x 1½" pipe

 Code
 BOSS90TCAST-BL

3"/82mm x 1¼" pipe Code **BOSS82CAST-BL** 3"/82mm x 1½" pipe Code **BOSS82TCAST-BL** 



4"/110mm x 1¼" pipe **BOSSCONN110-BL** Code 4"/110mm x 1<sup>1</sup>/<sub>2</sub>" pipe **BOSSCONN110T-BL** Code 4"/110mm x 2" pipe **BOSSCONN110Z-BL** Code 3"/82mm x 1¼" pipe **BOSSCONN82-BL** Code 3"/82mm x 1<sup>1</sup>/<sub>2</sub>" pipe Code **BOSSCONN82T-BL** 3"/82mm x 2" pipe Code BOSSCONN82Z-BL



4"/110mm x 1¼" pipe Code BOSSCONN110-GR 4"/110mm x 1½" pipe Code BOSSCONN110T-GR 4"/110mm x 2" pipe Code BOSSCONN110Z-GR 3"/82mm x 1¼" pipe Code BOSSCONN82-GR 3"/82mm x 1<sup>1</sup>/<sub>2</sub>" pipe BOSSCONN82T-GR Code 3"/82mm x 2" pipe Code **BOSSCONN82Z-GR** 

#### Mechanical Soil and Rainwater Pipe Boss Connectors



Mechanical Soil and Rainwater Pipe Boss Connector for 11/4" pipe

	Code	BOSSCONN1.25BL
J	Code	BOSSCONN1.25GR



Reducer in ABS 1¼" plain tail x19/23mm universal connectionCodeR16-BLCodeR16-GR



Mechanical Soil and Rainwater Pipe Boss Connector for 19/23mm pipe Code BOSSCONN-22MM

# **Threaded Boss Connectors**



Straight Connector 2" BSP malethread x Multifit2" BSP x  $1\frac{1}{4}$ " Multifit2" BSP x  $1\frac{1}{2}$ " Multifit2" BSP x  $1\frac{1}{2}$ " Multifit2" BSP x 2" Multifit

# Aluminium Roof Flashing (MacFlash)

#### General

- MacFlash Aluminium Roof Flashing offers an alternative to traditional lead roof slates
- The aluminium flashing is manufactured from high grade aluminium and the collar from synthetic rubber, both to British Standards. The collar is die-formed to the aluminium flashing

#### Advantages

- MacFlash is quickly and easily installed and offers cost savings in material and labour
- MacFlash is suitable for flat roofs and for roof pitches up to 45°
- MacFlash has special corrugations that can be easily dressed to form a seal
- MacFlash can be used with flue pipes from condensing boilers

Nominal Pipe Size 4"/110mm pipe Base Measurements 18" x 18"		<b>Nominal Pipe Size</b> 3"/75mm pipe <b>Base Measurements</b> 18" x 18"		
Code	RS1	Code	RS4	
Nominal Pipe Size 4"/110mm pipe Base Measurements 18" x 24"		<b>Nominal Pipe Size</b> 2"/50mm pipe <b>Base Measurements</b> 18" x 18"		
Code	RS2	Code	RS7	
Nominal Pipe Size 4"/110mm pipe Base Measurements 24" x 24"				
Code	RS3			

AND STATISTICS OF CONTRACTOR STATISTICS